# WESTBOURNE PARK ROAD LONDON W2

.










## FINISHED TO A VERY HIGH STANDARD, THE PROPERTY OFFERS WELL CONFIGURED ACCOMMODATION OVER FOUR FLOORS.

The ground floor comprises a spacious kitchen/ dining room looking on to the garden with a sitting area to the front. The first floor is predominantly given over to the master bedroom suite with large dressing area leading to the bathroom.

The second floor has two bedrooms, each with an en suite bathroom or shower room. On the lower ground floor level is a spacious reception room with excellent ceiling height, a fourth bedroom suite, a large utility room and a guest cloakroom. The paved garden is accessed from the kitchen/ dining area through floor to ceiling sliding glass doors. There is also a secure parking space to the rear that is accessed from the garden.



### SITUATION

Westbourne Park Road is an attractive tree lined street made up predominantly of handsome low build semi-detached houses. Conveniently located for Notting Hill, Portobello Road and with the A40 close by making access to the West Country very easy. There are excellent transport links and shops nearby.

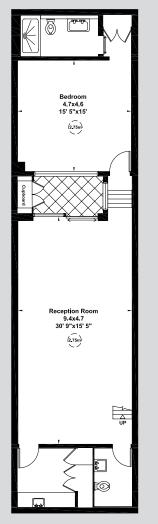
### **KEY FEATURES**

An exciting newly built house | Off-street parking | Fabulous kitchen dining room leading to the paved garden Attractive tree lined street | Excellent transport links and shops nearby

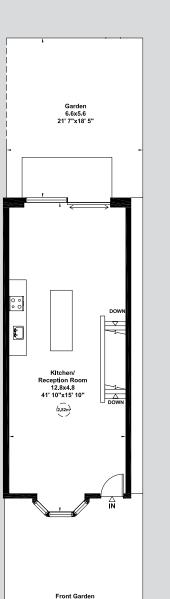








Lower Ground Floor



APPROXIMATE GROSS INTERNAL AREA 237 sq m / 2,552 sq ft





**First Floor** 

(2.73m)

Viewing: Strictly by appointment with Savills and Bective Leslie Marsh.

#### Important notice

Savills, Bective Leslie Marsh and their clients give notice that: 1: They are not authorised to make or give any representations or warranties in relation to the property either here or elsewhere, either on their own behalf or on behalf of their client or otherwise. They assume no responsibility for any statement that may be made in these particulars. These particulars do not form part of any offer or contract and must not be relied upon as statements or representations of fact. 2: Any areas, measurements or distances are approximate. The text, photographs and plans are for guidance only and are not necessarily comprehensive. It should not be assumed that the property has all necessary planning, building regulation or other consents and neither Savills nor Bective Leslie Marsh have tested any services, equipment or facilities. Purchasers must satisfy themselves by inspection or otherwise. 19/04/XX XX 365716



TERMS Freehold Local Authority: City of Westminster



02072214805 205 WESTBOURNE GROVE LONDON WI12SB NOTTINGHILL®BECTIVE.CO.UK

WWW.BECTIVE.CO.UK



**Ground Floor**